Timber Harvesting and Long-distance Transportation of Roundwood 2023

Metsätehon tuloskalvosarja 2-EN/2024 Metsäteho Result Series 2-EN/2024

> Markus Strandström Metsäteho Oy




About statistics



 Includes volumes and direct harvesting / transportation costs of timber assortments concerning domestic roundwood by the forest industries and State forest enterprise as well as proportions of harvesting methods.











Timber Harvesting Costs 2023

Unit cost of timber harvesting increased from 2022

- The average cost of timber harvesting was 13.29 €/m³ (over bark)
 - change +7.5%, real cost change +1.1%
- The average cost of mechanised timber harvesting was 13.29 €/m³ (over bark)
 - change +7.5%
- Costs by felling method:
 - First thinning 21.28 €/m³ (change +6.9%)
 - Other thinning 17.15 €/m³ (change +7.5%)
 - Regeneration felling 9.85 €/m³ (change +4.6%)
- The share of mechanised timber harvesting was 100.0%
- The share of timber from regeneration felling was 57.3% (change -2.0 percentage points)
- The share of delivery sales in domestic wood supply was 7.7%



Long-distance Transportation Costs of Roundwood 2023

Unit cost of long-distance transportation of roundwood increased from 2022

- The average cost of long-distance transportation was 11.43 €/m³
 - change +3.3%, real cost change +2.5%
- The average cost by timber truck to mill was 10.17 €/m³
 - change +3.7%, real cost change +2.9%
- The average transport distance lengthened and was 186 km
 - changes: road transportation (+0.4%), railway (+3.1%) and water transportation (+7.3%)
- The share of road transportation decreased by −2.6 percentage points and share of rail transportation and water transportation increased by +2.5 and +0.1 percentage points
- The average overhead of domestic wood procurement was 3.89 €/m³
 - change +13.1%



Statistics 2023 Tables

Metsäteho Statistics



Costs and Timber Volume, 2023

	Costs		Timber volume	Transport volume	
	Mill. €	%	Mill. m ³	Mill. m ³ km	%
Harvesting	603.2		45.4		
Long-distance transportation	595.6	100		9 530	100
Road transportation	468.3	79		4 420	46
Rail transportation	106.5	18		4 417	46
Water transportation	20.8	3		693	7



Unit Costs in Harvesting by Felling Method, 2023

€/m³	First thinning	Other thinning	Regeneration felling	Total
Harvesting				13.29
Mechanised harvesting *)	21.28	17.15	9.85	13.29
- share of volume	7.8	34.9	57.3	100
- share of costs	12.5	45.1	42.5	100

^{*)} Includes mechanised felling as well as forest haulage related to mechanised and motor-manual felling



Unit Costs in Harvesting and Long-distance Transportation by Timber Assortments, 2023

€/m³	Mechanised harvesting *)	Long-distance transportation		
Pine logs	9.42	10.66		
Spruce logs	8.63	9.20		
Plywood logs	9.78	13.71		
Logs average	9.04	10.05		
Pine pulpwood	15.61	12.38		
Spruce pulpwood	16.37	11.82		
Birch pulpwood	18.54	12.68		
Pulpwood average	16.52	12.31		
Average	13.29	11.43		

^{*)} Includes mechanised felling as well as forest haulage related to mechanised and motor-manual felling



Long-distance Transportation of Roundwood, 2023

	Domestic roundwood				
	1 000 m ³	%	km	cent/m³km	€/m³
Total long-distance transportation	52 102		186	6.2	11.43
Total by road	49 594	95.2	89	10.6	9.44
By road to mill	35 613	68.4	105	9.7	10.17
Rail transportation chain	14 383	27.6	355	3.9	13.69
By road to railway	12 006	23.0	48	16.1	7.69
Rail transportation	14 383	27.6	307	2.4	7.40
Water transportation chain	2 090	4.0	387	4.3	16.52
By road to floating/barge	1 967		55	12.7	7.08
Water transportation	2 090		331	3.0	9.84

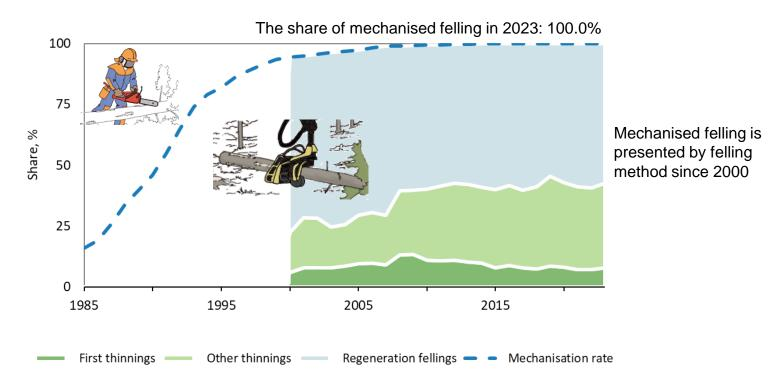


Short Term Trends of Finnish Wood Supply

Metsäteho Statistics

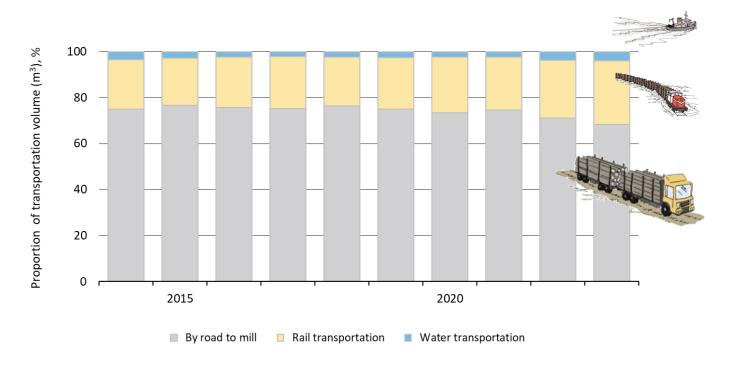


Mechanisation of Felling, 1985–2023



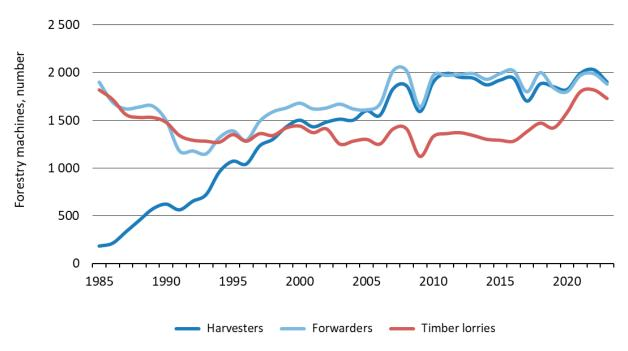


Long-distance Transportation Techniques, 2014–2023



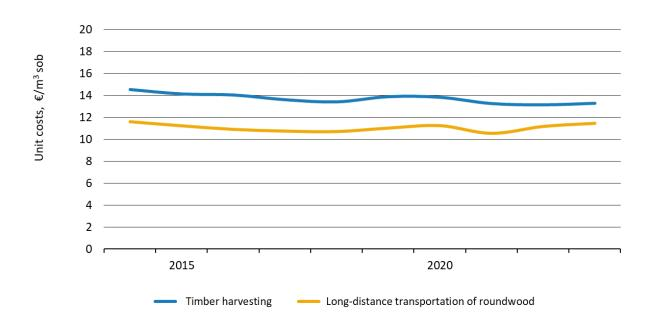


Forestry Machines, 1985–2023





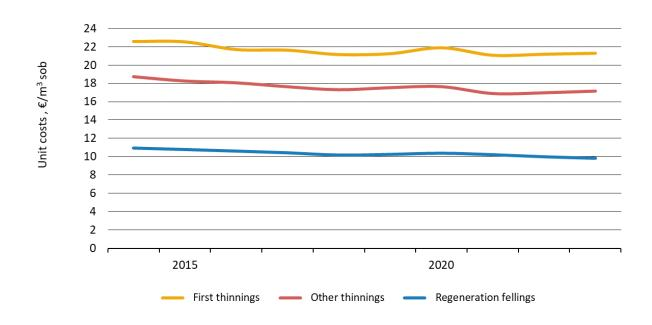
Unit Costs in Timber Harvesting and Long-distance Transportation of Roundwood, 2014–2023





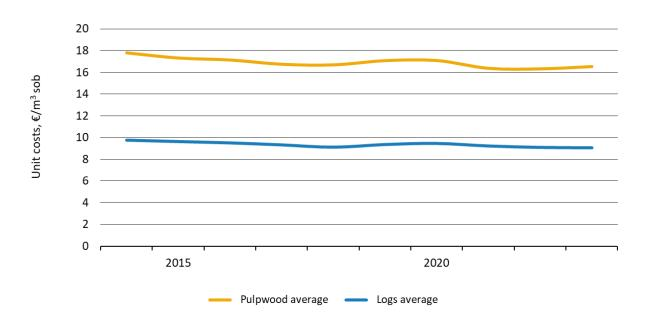
Costs have been deflated by Indexes of forest machinery costs and lorry traffic costs (2023=100).

Unit Costs in Mechanised Harvesting by Felling Method, 2014–2023



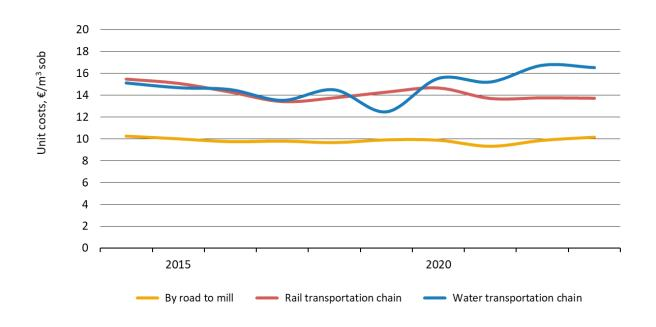


Unit Costs in Mechanised Harvesting by Timber Assortments, 2014–2023





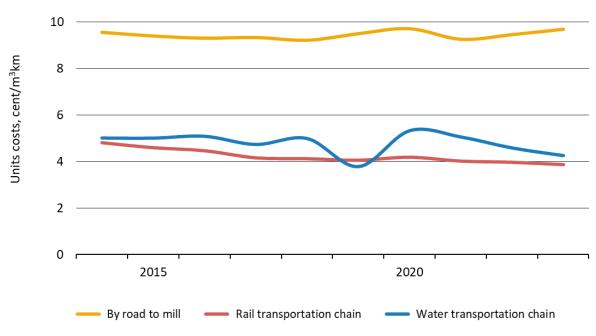
Unit Costs in Long-distance Transportation of Roundwood 2014–2023 (1/2)





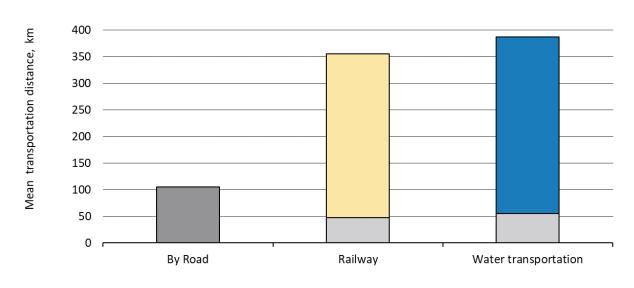
Costs have been deflated by Index of lorry traffic costs (2023=100).

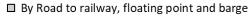
Unit Costs in Long-distance Transportation of Roundwood 2014–2023 (2/2)





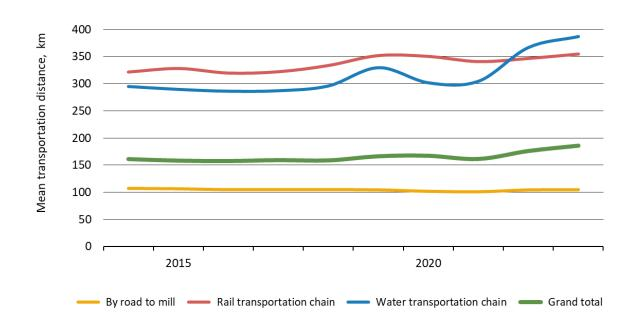
Mean Transportation Distance, 2023





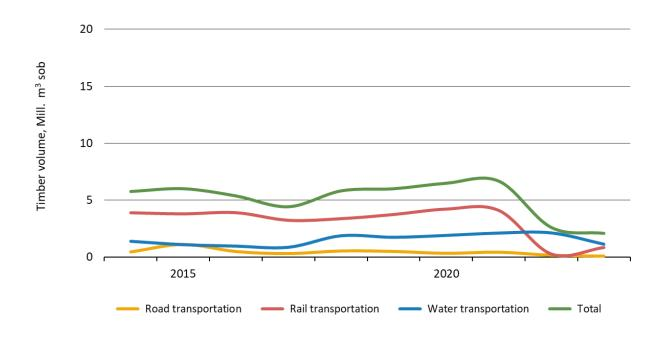


Mean Transportation Distance, 2014–2023





Volumes of Imported Roundwood by Transportation Method, 2014–2023



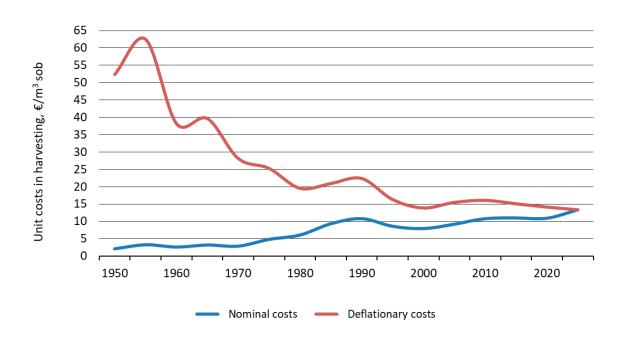


Long Term Trends of Finnish Wood Supply

Metsäteho Statistics



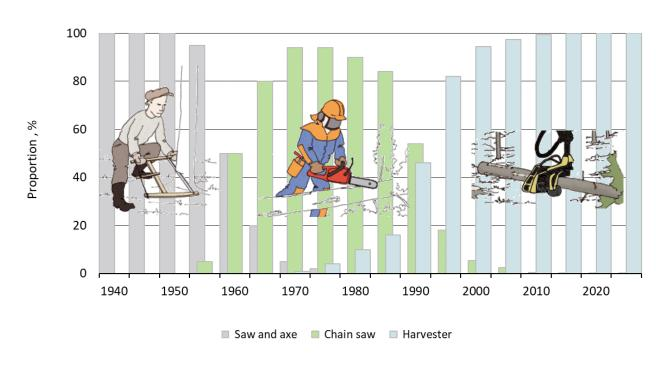
Unit Costs in Timber Harvesting, 1950–2023





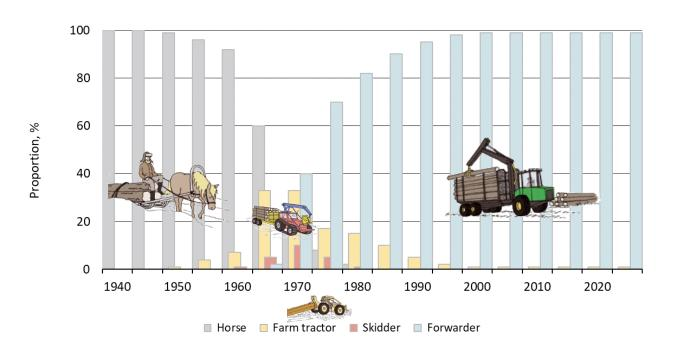
Costs have been deflated by the wholesale price index (2023=100).

Felling Techniques, 1940–2023



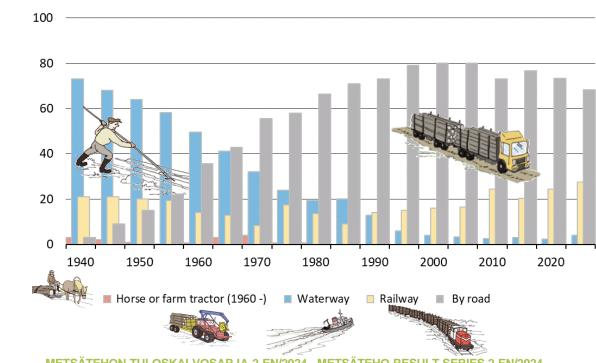


Forest Haulage Techniques, 1940–2023





Long-distance Transportation Techniques, 1940-2023



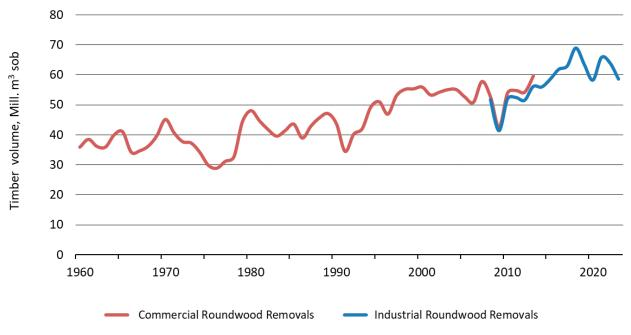


Proportion, %

Backround Information of Finnish Wood Supply



Commercial Roundwood Removals, 1960–2023

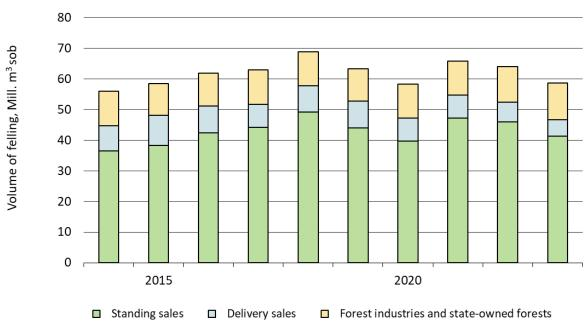


Commercial roundwood removal = industrial roundwood (logs and pulpwood) and energy wood (mainly small-sized trees)

Source: Natural Resources Institute Finland

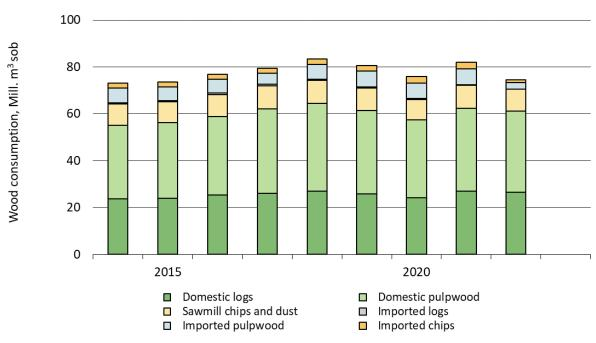


Industrial Roundwood Removals by Forest Ownership Category, 2014–2023



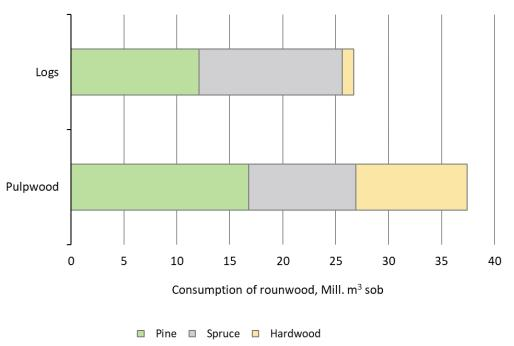


Roundwood Consumption by Forest Industries, 2014–2023





Wood Consumption by Forest Industries, 2022





Roundwood Consumption by Forest Industries by Branch of Industry, 2022

